Exchange Program Information



update : 2024.02.21.

Please read the entire Guideline carefully and follow the checklist as provided. For more details and information, please contact the Office of international Affairs (OIA) Tel : +82-2-3408-3659, E-mail : exchange@sejong.ac.kr

Checklist

Step 1 Online application

Fill out the online application form and submit all the materials required.

* An overseas health insurance plan must cover medical treatments and accidents during your stay in Korea.

Step 2 Visa

Apply for a D-2 VISA at the Korean Embassy (Consulate) in your home country.

You will be required to submit the Certificate of Admission & Business Registration Certificate from Sejong University.

(Those will be sent to you via e-mail and express mail).

You may also be required to submit a Letter of Financial Sponsorship and other documents with your application as required by the embassy(consulate).

Step 3 Course Registration

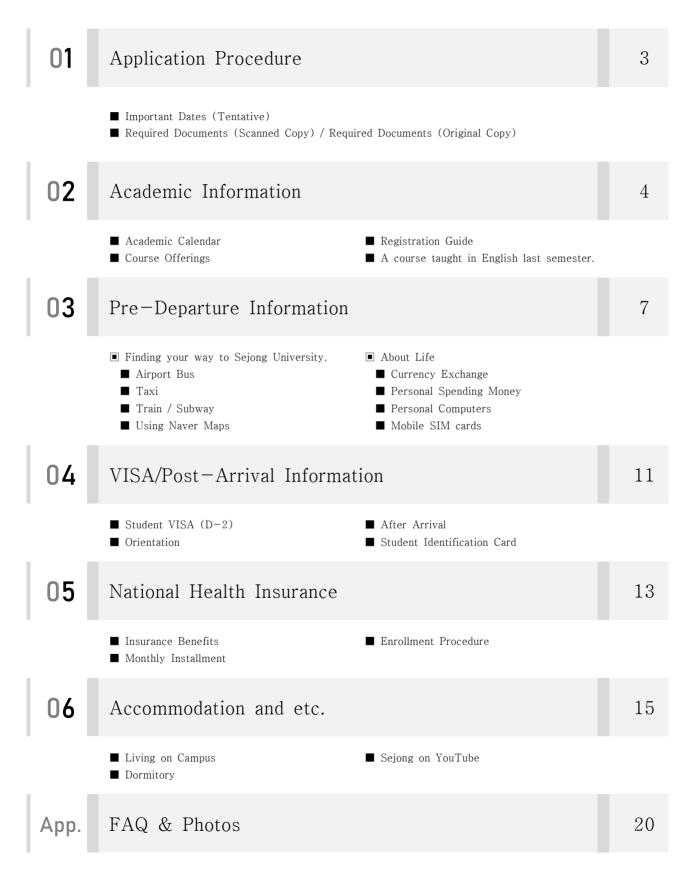
Contact

Upon receiving a follow-up email regarding course registration from Sejong University, select the courses you wish to take and send your registration request to the Office of International Affairs at Sejong University.

* Courses become full very quickly, so the earlier you apply the better chance you will have registering the courses you wish to take.

Name	Title	Contact
JINHWAN MOON	Director	moon@sejong.ac.kr Tel: +82-2-3408-4409
YUNA JANG	International Inbound Coordinator	yunajang@sejong.ac.kr Tel: +82-2-3408-4404
International Office	If you are an exchange student (or candidate), please contact exchange@sejong.ac.kr for general inquiries.	exchange@sejong.ac.kr Tel: +82-2-3408-3659

CONTENTS



01 Application Procedure

The required materials, such as academic transcript, certificate of enrollment, valid passport copy, and overseas insurance must be submitted through the online application system. Link to the online application website will be provided after student nomination. Online application will be notified by e-mail during the application period.

A Important Dates (Tentative)

Step	What to do	By when
1	Nominations (Nominations must be done by a staff member via google form)	– Mar 29, 2024
2	Application Submission	May 10, 2024
3	Application Announcement	May, 2024
4	Receive Certificate of Admission Package	Jun, 2024
5	Apply for VISA	Jun 2024 - Jul 2024
6	Receive VISA and Book flight ticket	Jul 2024 - Aug 2024
7	Arrival(Incheon Intl Airport)/Dorm Entry (Official arrival date for exchange students)	Aug 21, 2024 (Schedule may change)
8	Student Orientation	Aug 28, 2024
9	Start of 2024 Fall Semester	Sep 2, 2024
10	Alien Registration	Sep 2024 (To be Announced)
11	End of 2024 Fall Semester	Dec 20, 2024

** Important!: VISA Application must be done in your home country.

B Required Documents

1. Required Documents

No.	Documents	Submitted Format
1	 Copy of Applicant's Passport * Photocopy your passport as A4-sized and submit the copy as a whole. Do not cut out the marginal spaces * If you re-issue your passport after submission, please make sure to submit the updated passport to us 	To be submitted digitally on online application website
2	Official Transcript from Applicant's Home University(English) W Unofficial transcript is not acceptable	To be submitted digitally on online application website
3	 Certificate of Enrollment(English) This document is to be issued from your home university indicating your current status as enrolled student Applicants from universities Other than China Certificate of Enrollment with Korean Consulate Certification or Apostille Applicants from universities in China CHSI certificate for University in English(Website: www.chsi.com.cn) 	To be submitted digitally on online application website, original copy to be submitted in person at Sejong University

Documents	Submitted Format
Overseas Travel Insurance Certificate(English) * The Insurance must cover the following Expenses. \$100,000 Medical Expense by Accident (Outside of Home Country) \$50,000 Medical Expense by Disease (Outside of Home Country) \$25,000 Medical Evacuation Coverage \$25,000 Repatriation of Remains Coverage	To be submitted digitally on online application website
 Applicant's Verification of Deposit(VOD)(English) 	To be submitted digitally on online application website, original copy to be submitted in person at Sejong University
 An official document that shows the parent-child relationship(if applicable) This is only relevant for those submitting VOD in their parents' names Chinese applicants should submit both family registration document and HOKUBU(must be notarized) For countries with no such documents, you can submit other official government-issued document (notarized) such as your official birth certificate with your parents' nationality in it. 	To be submitted digitally on online application website
equired Documents(Students from OECD countries)	
Documents	Submitted Format
 Copy of Applicant's Passport * Photocopy your passport as A4-sized and submit the copy as a whole. Do not cut out the marginal spaces 	To be submitted digitally on online application

<u>.</u> .

2.	Required	Documents(Students	from	OECD	countries)	
----	----------	------------	----------	------	------	------------	--

	Decamente	oublinted i officiat
1	 Copy of Applicant's Passport * Photocopy your passport as A4-sized and submit the copy as a whole. Do not cut out the marginal spaces * If you re-issue your passport after submission, please make sure to submit the updated passport to us 	To be submitted digitally on online application website
2	Official Transcript from Applicant's Home University(English) % Unofficial transcript is not acceptable	To be submitted digitally on online application website
3	Certificate of Enrollment(English) * This document is to be issued from your home university indicating your current status as enrolled student	To be submitted digitally on online application website
4	Overseas Travel Insurance Certificate(English) * The Insurance must cover the following Expenses. \$100,000 Medical Expense by Accident (Outside of Home Country) \$50,000 Medical Expense by Disease (Outside of Home Country) \$25,000 Medical Evacuation Coverage \$25,000 Repatriation of Remains Coverage	To be submitted digitally on online application website

С Online Application

No.

4

5

6

No.

- 1. Online Application Webpage: <u>https://sos.sejong.ac.kr/eng/index/do</u>
- 2. How to apply: Homepage > Exchange Program > Apply Now

Academic Information 02

Year	Month	Date	Schedule		
	1	23 - 29	2023 Fall Transcripts Available		
	2	13 – 16 21 – 3.8(TBA) 28(TBA)	Course Registration for Spring Semester Dormitory Entry Exchange Student Orientation		
	3	04 05 - 08 27 - 29	Spring Semester Begins Course Add/Drop & Course Registration Confirmation Course Withdrawal Period		
	4	22 – 26 27 - 5.1	Midterm Examination Period Spring Semester Midterm Examination Grade Entering Period		
	5	02 - 07 06 03	Spring Semester Midterm Examination Grades Check Substitute Holiday for Children's day Foundation Day		
2024	6	10 - 26 17 - 21 24 27 - 7.1	Spring Semester Course Evaluation Final Examination Period Summer Vacation Begins / Summer Session Begins Spring Semester Final Examination Grades Check		
	7	24 - 30	2024 Spring Transcripts Available		
	8	14 – 21 21 – 6(TBA) 28(TBA)	Course Registration for Fall Semester Dormitory Entry Exchange Student Orientation		
	9	02 03 - 06 16 - 18 25 - 27	Fall Semester Begins Course Add/Drop & Course Registration Confirmation Chuseok Holiday Course Withdrawal Period		
	10	03 09 21 - 25 30 - 11.3	National Foundation day of Korea Hangeul Day Midterm Examination Period Fall Semester Midterm Examination Grades Check		
	12	09 - 26 16 - 20 23 27 - 31	Fall Semester Course Evaluation Final Examination Period Winter Vacation / Winter Session Begins Fall Semester Final Examination Grades Check		
	1	22 - 29	2024 Fall Transcripts Available		
2025	2	13 – 16 (TBA) (TBA)	Course Registration for Spring Semester Dormitory Entry Exchange Student Orientation		

* Holiday : May 5(Children's Day), May 5(Foundation Day), June 6(Memorial Day), September 28~30(Chuseok), October 3(National foundation day of Korea), October 9(Hangul proclamation day)

A Course Offerings

Most of the courses provided at Sejong University (courses taught in English as well as regular courses taught in Korean) are open to exchange students.

- 1. All exchange students should work closely with their advisor from their home institution to ensure that the courses taken at Sejong University are approved for credit transfer.
- 2. Exchange students will be fully enrolled in each course they take and will be held to the same requirements and grading system as full time Sejong University students. Therefore, students are advised to select the appropriate level of courses. Students may receive an official transcript from Sejong University upon the successful completion of their program. (The transcripts may be given to the students directly or be sent via e-mail or express mail.)
- 3. Course selection is done through a first-come-first-served system through the online form provided to the students via e-mail.

B Registration Guide

- Course Offerings Announcement Course offerings will be announced about a month prior to the beginning of each semester. (Late January or start of February for the Spring semester, and late July or start of August for the Fall semester.)
- 2. Course Registration Process
 - 2-1. The university will support individual students to register their courses manually during Preliminary Course Selection period.
 - 2-2. Courses will be added through first-come-first-serve system as each courses have limited slots for student registration. Students will not be able to add courses if the slots in the specific course are full.
 - 2-3. Detailed information regarding Student's ID number, course list and course registration process will be informed one month prior to the start of each semester.
- 3. Course Registration (Preliminary Course Selection Period) Courses can be added during the "Preliminary Course Selection Period" at the beginning of each semester by submitting online "Preliminary Course Registration Form".
- 4. Final Course Selection Period (Course Add & Drop Period) Students may change their registered courses during the 'Final Course Selection Period (Course Add & Drop Period)' which is usually on the 1st week at the beginning of each semester.

C (Example) A course taught in English last semester.

- 1. Please refer to the attached spreadsheet.
- 2. The course offerings and schedule 2024 Spring semester will be available about a month before the beginning of the semester.
- * Courses offered in English change every semester.

D World University Rankings

- •11th in Korea 81th in Asia (2022 QS Asia University Rankings)
- 2nd in Korea (2021 Leiden World University Rankings)
- •1st in Korea and 40th in the world in Hospitality/Tourism (2021 QS)
- 7th in Korea and 251-300 in the world(2023 THE)

E Course & Credits

- 1. Grading system: Equivalence with ECTS and U.S. Grades, 0.6 credit = 1 ECTS http://www.sejong.ac.kr/unilife/score_04.html
- 2. Courses offering: Course offerings will be announced about a month before each semester begins
- 3. Course Syllabus: <u>https://sjpt.sejong.ac.kr/app/ext/SueOpenTimeQEng.jsp</u>

F Korean Language Program

- 1. Korean Language Program is a non-credit program that students can apply for if they wish to take intense Korean language classes.
- 2. The Korean Language Program consists of four semesters throughout the year; Spring, Summer, Fall and Winter.
- 3. Exchange students can receive 10% discount for the program cost per semester of the language program.
- 4. If students wish to apply for the Korean Language Program, please submit your answer during the online exchange program application.
- 5. Link to Center of International Education: https://ili.sejong.ac.kr/index.do

01 Application Procedure | 02 Academic Information 03 Pre-Departure Information 04 VISA/Post-Arrival Information | 05 National Health Insurance

06 Accommodation

03 Pre-Departure Information

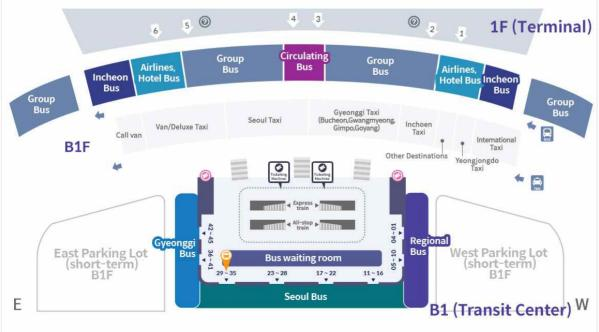
3.1 Finding your way to Sejong University.

Address : <u>https://en.sejong.ac.kr/eng/Direction.do</u>

A Airport Bus

- 1. Bus Number: 6013
- 2. Fare: 16,000 KRW
- 3. Bus ticket can be purchased outside of the arrival gates. The bus departs from platform No. 5 at terminal 1 and No. 31 at terminal 2 (refer to image below). Inform the bus driver your destination : Children's Grand Park / Sejong University
 - Terminal 1 Bus stop location





06 Accommodation

B Taxi

A taxi ride from the airport to Sejong University can cost between 80,000 KRW to 100,000 KRW.

C Train / Subway

Although this could be an option, we do not recommend students coming to the campus using this option. It tends to be very confusing and time-consuming, especially to those who are new to South Korea.

Subway Station closest to Sejong University is Children's Grand Park.

Link to the subway map of Seoul :

http://www.seoulmetro.co.kr/en/cyberStation.do?menuIdx=337

D Using Naver Maps

- 1. Download (Keyword : naver map) Android : <u>https://play.google.com/store/apps/details?id=com.nhn.android.nmap</u> IOS : <u>https://apps.apple.com/kr/app/id311867728</u>
- 2. How to set the language

For Naver Map v 5.1.3 or higher: Click on the top left side menu button(三) > go to 설정(Settings) > and change the 언어(Language Settings).

For your reference, your Android OS/iOS must be Android OS 5.0/iOS 11 or higher to install Naver Map v 5.0. or higher.

3.2 About Life

A Immigration Guidelines (Incheon Airport)



Link : <u>https://www.airport.kr/ap_cnt/en/svc/covid19/quaranti/quarantine.do</u>

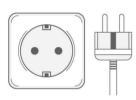
B Currency Exchange

The National currency of South Korea is called 'Won' (KRW). This is the only currency accepted in commercial transactions. We have found that currency exchange rates in South Korea tend to be lower than those outside of the country. Banks with currency exchange desks are plentiful in Seoul; Sejong University has a bank on campus where students are able to exchange their international currency into KRW. You need your passport and visa for all such transactions.

C Personal Spending Money

We recommend that students have 500,000 to 700,000 KRW (approximately 600 US dollars) available per month for personal expenses. In general, prices in Seoul are comparable to those in North America, Australia, and the U.K. Students are responsible for all meal costs. International ATMs are available on the campus, but they dispense only KRW.

Personal Computers



Students have the option of bringing their own personal computers, though they do so at their own risk of theft or damage during their travel. The electrical voltage in South Korea is 220V, with a two-pronged plug; students are to provide their own electrical adapters.

The International Student Dormitory has Internet LAN line service available, though students must provide their own cord. Our campus is equipped with Wi-Fi service, but computers purchased outside of South Korea tend not to be able to connect to this system; therefore, we strongly recommend the use of the LAN service with a cord.

E Mobile SIM cards

Free Wi-Fi is provided in all the buildings within the Sejong University campus. However, we highly recommend you to purchase SIM card before your arrival. You purchase a SIM card online beforehand and pick it up at the airport, or you can purchase it directly after you arrive at the airport. Sejong University will require your mobile number at the beginning of the semester.

Online purchase (pick up at airport terminal)

There's a variety of SIM card providers online. We have found a blogpost that might help you with purchasing the best pre-paid SIM card plan that suits your requirements. (Link to blog <u>CLICK HERE</u>)

Link : <u>https://blog.trazy.com/survival-tip-all-about-sim-card-prepaid-sim-card-for-foreigners/</u>

After you purchase your SIM card online, you can choose the pick-up point. (Terminal 1 or 2). Before you select the terminal number, please check the terminal that you land on. (Terminal 1 and 2 is far away)

**Before you depart from your home country, make sure your mobile / smartphone is not country locked. (Smartphones purchased outside of Korea may be country locked. This can only be unlocked at the country of purchase)

05 National Health Insurance

06 Accommodation

04 VISA / Post-Arrival Information.

A Student VISA (D-2)

- 1. In order to study in South Korea, you will need a student visa (type: D-2-6), which must be obtained from the Korean Embassy or Consulate abroad.
- 2. Sejong University will issue the Certificate of Admission, which is one of the required documents for visa application at the Korean Embassy or Consulate in your country.
- 3. You will also need to present a valid passport, evidence of financial support and any other documents required by the embassy or consulate.
- 4. Student VISA must be applied in your home country.

(Please check with the Korean Embassy or Consulate in your country to determine what documents are required for D-2 visa application.)

B Orientation

Offline orientation is planned to proceed before the start of the new semester. We will inform you its information by email. All the important announcements will be directed by email. So please make sure to submit correct email address on your application. Also, please check your email regularly to not to miss out on any important notices. Moreover, we have found that some university emails block exchange@sejong.ac.kr through its own spam blocking system. Please be sure to include exchange@sejong.ac.kr on your whitelist. If you are not able to receive emails from exchange@sejong.ac.kr, you can change your email address during your application.

С

After Arrival



Within 90 days of your arrival in South Korea, you must apply for a Alien Registration Card (ARC) at the Immigration Service Office. This procedure will be guided by the our partner, KISF (The Korea Immigration Service Foundation) Visa Agency at the beginning of the semester.

** Fail to complete Alien Registration on time may result in compulsory eviction from the Republic of Korea, subject to imprisonment for up to one year or fines of up to 10 million won (Article 46 Paragraph 1 Subparagraph 12 and Article 95 Subparagraph 7 of the Immigration Act. This would be the one of most important thing you have to do after your arrival, so please carefully check your email when there is notification for Alien Registration.

06 Accommodation

The required documents include :

- 1. Application form
- 2 photos (3x4cm, white background only)
- 3. Passport Copy
- 4. Korean Visa
- 5. Certificate of Enrollment (printable on B1 floor of Student Union Building)
- 6. Proof of Residence (issued by the Dormitory Department)
- 7. Application fee (50,000 KRW)

The Alien Registration Card will be used under a variety of circumstances during your stay in Korea. Many places with an age restriction will ask to see your ARC.

* You will also have to register your fingerprint after the application to complete Alien Registration process.

Online ARC Info : <u>https://www.hikorea.go.kr/Main.pt</u>

Alien Registration agency : TBA

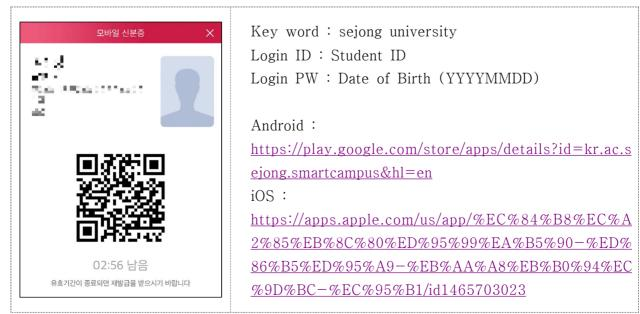
D Student Identification Card

Students are issued a Sejong University student ID at the beginning of the semester through Kookmin Bank located next to the school. You must bring a photo (3x4cm) to apply.

Kookmin Bank business hours : Mon - Fri : 9:30 am ~ 15:30pm

This card provides daily access to the university library, university computer lab and other Sejong University facilities.

You can get your mobile app student ID before you get your plastic card.



06 Accommodation

05 National Health Insurance

International students staying in Korea are subject to a mandatory subscription to National health insurance as of March 1st, 2021 Guide : Link

A Insurance Benefits

- 1. (Same benefits as Korean citizens) Various benefits are available, including dental and oriental medical treatment, health checkups, pregnancy and childbirth-related medical expenses (National Haengbok Card)
- * The health insurance is inapplicable to non-covered items, such as treatment for diseases that do not affect work or daily life (example: plastic surgery).
- 2. (Co-payment Rate) People who receive the medical care benefits pay part of the medical expenses as below;
 - Outpatient Medical Services : 30%-60% of the NHI, covering expenses (varies by medical care institution type and area)
 - Hospitalization Expenses : 20%
- 3. (General Health Checkups) For office worker, general health checkups are available biannually depending on your year of birth(Annually for non-office worker). For example, those born in an odd year can receive a general health checkup in 2021.

B Monthly Installment

- 1. Monthly installment for international students for 2021 : KRW 39,540
- 2. (Due Date) Installment for each month is due by the 25th of the previous month (prepayment)
- 3. Installment for April 2021 -> payable by March 25, 2021 (billed around the 10th of each month)
- 4. Payment Method: Automatic transfer (from your bank account or credit card), website, NHIS branch office, bank
- 5. You can apply for electronic billing, Automatic Transfer or Registering a Refund Account by calling or visiting the website of NHIS branch office.

C Enrollment Procedure

- 1. No action is required from students, as they are automatically subscribed to health insurance by the NHIS.
- 2. An NHI Card and Subscription Guide are sent to your residential address in Korea.
- 3. Nevertheless, if you are equivalent to the following cases, you must visit the nearest NHIS branch office. (Visit the designated NHIS Center for Foreign Residents having jurisdiction over your residential address if you reside in Seoul, Gyeonggi do,

or Incheon)

- Wish to pay contributions for your family as a group (including your spouse and minor children);
- Are an overseas Korean or international student (F-4 Visa holder) studying in Korea
- Wish to report changes, such as the place of residence, passport number, or visa.
- 4. If you receive medical coverage equivalent to medical care benefits (Article 41 of the National Health Insurance Act) by foreign laws, from international insurance, or under the contract with your employer, you may apply for exemption from the subscription.
- 5. (Available Services) Eligibility management, such as acquiring or changing entitlement as a self-employed insured or a dependent of an employee insured, insurance contributions payment.
- 6. (Targeted Users) Foreigners and overseas Koreans residing in the following areas should contact the corresponding center as below.

Center Name	Jurisdiction Area	Center Information
Seoul Center	Seoul	
Ansan Center	Ansan, Siheung, Gunpo	
Suwon Center	Suwon, Yongin, Hwaseong, Osan, Seongnam	
Incheon Center	Incheon, Bucheon, Gimpo, Gwangmyeong	自己为
Uijeongbu Center	Uijeongbu, Namyangju, Gapyeong, Pocheon, Dongducheon, Yeoncheon, Yangju, Guri, Goyang, Paju	

Inquiries: National Health Insurance Service

Tel: 1577-1000 or 033-811-2000 (Service hours: 9:00 am to 6:00 pm on weekdays)

05 National Health Insurance

06 Accommodation and etc.

STEP 3 Program Choices

A Living on Campus

- <u>All exchange students can register to live in the International Student Dormitory</u> because of the length of their stay. It is very difficult to find short term, furnished housing options in South Korea. However, the dormitory is not compulsory. (If students manage to get accommodation off campus, that is also okay)
- <u>There is no separate application for Dormitory</u>. Just check the box on the exchange program online application form. (<u>If you don't want to apply for dormitory answer</u> <u>Don't Apply</u>)

Admission for Apply	2024 Spring Inbound Exchange Student Program - Student Application			
Application Type 1*	Exchange Student O Visiting Student			
Studying Period*	● 1 semester	2 Semesters (One Acade	emic Year)	
Semester Extending Student*	Newly admitted	student O Extended se	emester student	
Tracks*	 Korean 	O English	O Korean Language Track	
Applying Major*	Chemistry		~	
Dormitory application*	Apply			

3. In the International Student Dormitory (on the 13th and 14th floor of the Gwanggaeto

Building), students share a kitchen and a laundry room located on the same floor as their assigned rooms. Every student gets a bed, a desk, a dresser and some closet space. Items you will need to bring are bedlinens, pillow, bedspread, towels, clothes hangers, and seasonal clothings.



4. All university accommodation facilities are drugs, alcohol and smoke free. (If you are caught with any of the stated items, your will be suspended.)

5. Campus facilities:

- 5-1. The Global Lounge
- 5-2. Convenience Store and Coffee Shop
- 5-3. University Library
- 5-4. Gunja Building Bookstore
- 5-5. Student Union Building
- 5-6. Athletics Field
- 6. Campus map (Click LINK for detailed map)



* LINK : <u>https://en.sejong.ac.kr/eng/about-sejong/CampusMap.do</u>

* No.28 : dormitory office / No.5 : Gwanggaeto

B Dormitory

1. Dormitory Types and Fees

Room Type	Monthly Rates	Semester Rates (4 Months)	Maintenance Fee	Total Amount
3 Bedroom	261,800 KRW	1,047,200 KRW	200,000 KRW	1,247,200 KRW
4 Bedroom	217,800 KRW	871,200 KRW	200,000 KRW	1,071,200 KRW

Curfew : 24:00 - 05:00(access is restricted.)

Microwave ovens are available in a small kitchenette.

Washing machines are available for a fee of 1,000 won (approx 1 US dollar) per load.

Please be advised that due to the dormitory operation policy, dormitory fees will not be adjusted according to you actual length of stay. (You will be requested to pay the same amount even if you check in late after the semester begins).

2. Campus Dormitory (No.5 : Gwamggaeto) https://en.sejong.ac.kr/eng/academics/Dormitory.do#con04



Desk, chair and locker



Bunk bed



Bathroom



Laundry Room



Kitchenette



Meeting Room

Sejong Global Buddy Program

- 1. Sejong Global Buddy is a volunteer group made by Sejong University's Korean students that helps international exchange students to get more used to living in Korea easily and make opportunities to meet new friends. Global Buddy students prepare various activities during the semester, so we strongly recommend students to apply for this program. This program is is not mandatory, but it's application is open for all exchange students.
- 2. Information in regards to application will be notified to students via email before the start of each semester. Once application is submitted the Global Buddies will match you with a Korean buddy who will fit you well according to your application.
- 3. For more various information in regards to the Global Buddy Program and its previous activities, you may check the Sejong Global Buddy Instagram account and Youtube channel.
- Instagram: @sejongglobalbuddy
 https://www.instagram.com/sejongglobalbuddy?utm_source=ig_web_button_share_sheet&igsh=ZDNIZDcOMzIxNw==
 Youtube: <u>https://youtube.com/channel/UCPuCHxTjy668y5NHXVR2p4Q</u>
 Email: gbsejong21@gmail.com

D

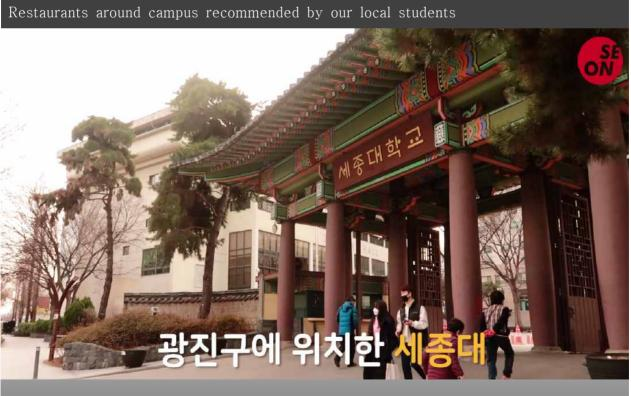




https://www.youtube.com/watch?v=0Q4SQLKG8q4



https://www.youtube.com/watch?v=Hbc9Gq9NWEU



https://www.youtube.com/watch?v=Kf8sWNhVaG4

07 FAQ

01 When will I receive my transcript At the end of the semester, we will send a scanned copy and original copy to your school administrator. If you personally wish to receive it sooner, you can print it out on the B1 floor of the Student Union Building. 02 How do I get signatures on various documents? (learning agreement, arrival form, confirmation of stay, etc.) You can send an e-mail to exchange@sejong.ac.kr or come to the office (Room 209A, Student Union Building). 03 When do I apply for dormitory? If you have done it at the time of application, you do not need to apply additionally. Foreigner Dormitory Manager Email : sjdorm@sejong.ac.kr Address : Gwangaeto-gwan, Sejong University, 209, Neungdong-ro, Gwangjin-gu, Seoul, Republic of Korea, 05006 / 02-3408-8220 https://en.sejong.ac.kr/eng/academics/Dormitory.do#con04 04 When do I pay the dormitory fee? You pay after arriving at Sejong University. 05 I want to get a syllabus You can get It at <u>https://sjpt.sejong.ac.kr/app/ext/SueOpenTimeQEng.jsp</u> 06 When do I apply for courses / When is the course list coming out? When the course list comes out one month before the start of the semester, you can register for the course by e-mail. We will notify you by e-mail. 07 Is a bank statement necessary when applying for a visa? It is absolutely necessary. This is inevitable as it is a guideline under the Immigration Control Act that is applied to all international students. 08 I think my entry will be delayed for personal reasons. Can I be late? / Can I listen online for the first few days? Sejong University exchange students must enter Korea on the specified date due to the face-to-face course principle.

Under your own responsibility, we will not cancel the program for being late few days, but we will not accept late entry for more than a week.

09 I want to take a class in Korean

If you really want to, you can apply directly during the course registration period, but it is not recommended as you will be taking the courses with native Korean speakers. (Applicable for students with TOPIK level 4 or higher)

10 I couldn't apply for the course / I want to change

You can do it yourself during the course changing period.

11 Are the classes online?

Check the syllabus or if it is unclear, you can check it on the blackboard() in the first week of class. Blackboard : <u>https://blackboard.sejong.ac.kr/</u>

12 How many credits can I take?

Minimum 6 credits ~ Maximum 18 credits

13 Attendance was not checked

- 1. In case of offline lectures You must check attendance yourself, and if there is a problem, ask the professor
- 2. In case of blackboard lecture if there is an error of inputting your attendance after attending the lecture Contact <u>ctl@sejong.ac.kr</u>
- 3. If it is a different type of lecture (eg Webex online seminar) and there is an error in the input of your attendance Contact the professor of your course

14 Did your application go well?

We do not individually send an email stating that the application has been completed after submission. If you receive a pop-up message stating that you have successfully completed your application, we would have successfully received it.

15 I was an exchange student in the past, and I want to receive a transcript / I didn't get it. / Please send me again.

For additional transcripts, contact the academic department (reg@sejong.ac.kr)

16 The course I applied for was not applied.


There are limited slots available for course registration. You can try to get an available spot during the add/drop period (final course registration period), you might get the available seat. Please try then.

17 How do I get a self-quarantine exemption?

You can enter quarantine information in advance on the Q-code site. Link : <u>https://cov19ent.kdca.go.kr/cpassportal/biz/beffatstmnt/main.do?lang=en</u>

Appendix - Photos

PHOTOS



Thank You

Although the exchange program is only for a short period of time, we hope you make pleasant memories here at Sejong University.

This document is a guide for Sejong University inbound exchange students and cannot be modified or deleted arbitrarily.

If you wish to modify or add content, please contact us at the email below.

E-mail : exchange@sejong.ac.kr